

Florentine & Vierosil vel

Lime based wall coating Water repellent, acryl-siloxane matt glaze

Description

FLORENTINE FONDO is a fibre-reinforced basecoat paste suitable for internal and external decoration of old and architectural buildings. The product has strong characteristics of high water vapour permeability, easy application, excellent fire resistance.

VIEROSIL VEL is a water repellent, matt glaze for exteriors. It is based on acryl-siloxane resins in aqueous emulsion and inorganic pigments. It can be applied over all types of VIERO synthetic or natural based paints or coatings, with a maximum grain size of 1.2 mm. This product gives the surfaces a matt and cloudy appearance without changing the water vapour permeability of the coating giving at the same time good waterrepelling properties. Different application tools allow to obtain different types of decorative effects. A proper use of this product doesn't vary the overall breathability of the cycle.

Method of application

F: New mineral surfaces:

1. Before the application of FLORENTINE FONDO wet the surface with water.

Old and degraded mineral surfaces:

- 1. Clean the surface well, removing all traces of previous paint and/or plaster, dirt, etc. by brushing or sanding.
- 2. Apply a uniform layer of FLORENTINE FONDO with the use of a steel trowel
- 3. While the product is still wet work the surface with light crossed movements, from top to bottom, in order to obtain the desired texture.
- 4. Allow to dry for at least 24 hrs.

Vv: Apply over perfectly dry finishes.

The product can be applied by brush, trowel, sponge etc. Carefully mix the product. Dilute it slowly with water while mixing. Carefully homogenize after every addition of water. Dilute up to 500% of water, according to desired colour and the absorption of the substrate. This method of dilution is fundamental as it is required by the specific composition of the product itself and we recommend the maximum care. Apply the product by brush or with the chosen tool and immediately after the application use a cloth or a natural sponge or another suitable rag to attain the desired decorative effect. Pay attention when applying the product on highly absorbing surfaces to avoid overlapping of fresh product over areas already dry as this would create unaesthetic colour patches. In this case apply the product, in the appropriate quantity, directly by sponge or cloth or other tool. Wash the working tools with water after use.

Consumption

 \mathbf{F} : 2 kg/m² Vv: 0.07 l/m²

Interiors / Exteriors


Interiors and Exteriors

The colours shown are indicative only Warning




























VV06

VV18

VV14

VV15

VV16

VV24